
Missing Person!



Review physical and personality traits through videos and a note taking chart. The create a missing person advertisement using a graphic organizer and writing template. A writing sample and rubric are include.

Created by The Word Nerd

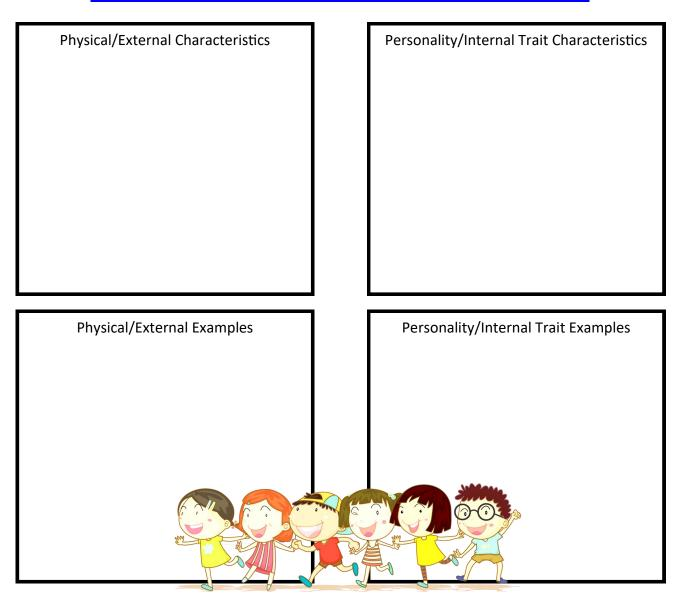
Character Traits

Videos

To introduce or review character traits, watch these videos and ask your students to take notes. Pause the video occasionally so they have time to record characteristics and examples of both physical traits and personality traits.

Video 1: https://www.youtube.com/watch?v=S7fv29SsitM

Video 2: https://www.youtube.com/watch?v=iDHASw s4QE





Character Traits

<u>Physical/External Trait:</u> a trait you can see when you look at someone's appearance. Examples include: eye color, clothing choices, height, freckles, glasses and hair style.

<u>Personality/Internal Traits:</u> the way a person acts or treats others. Examples include: silly, generous, observant, brave, honest and mischievous.

<u>**Directions:**</u> In the boxes below, list character traits (both physical and personality) for yourself.

Physical/External Traits


Personality/Internal Traits

Character Traits

<u>Physical/External Trait:</u> a trait you can see when you look at someone's appearance. Examples include: eye color, clothing choices, height, freckles, glasses and hair style.

<u>Personality/Internal Traits:</u> the way a person acts or treats others. Examples include: silly, generous, observant, brave, honest and mischievous.

<u>Directions:</u> In the boxes below, list character traits (both physical and personality) for the character you are reading about, or a character you'd like to write into a story.



Name:	class hour:



Missing Person!

Using your list of facts about your main character, create a missing person ad describing your character so that if they were lost, this ad could be used to help find them. Remember to include physical traits, personality traits and character preferences. Locations and talents might also be helpful in finding your character.

Draw a picture of your character here

Character Name:	Book Title: _	



Missing Person!

<u>Directions:</u> Using your list of facts about your main character, create a missing person ad describing your character so that if they were lost, this ad could be used to help find them. Remember to include physical traits, personality traits and character preferences. Locations and talents might also be helpful in finding your character.



A blonde teacher named Mrs. Zieba was last seen wearing a lime green shirt in the TMS library. A Diet Pepsi can and empty pop tart wrapper were found next to a book with a dragon on the cover. It is suspected she was running away from our mascot, Tito the Timberwolf. The slapping of her flip-flops interrupted classes as she fled the building. When questioned her husband Matt thought she might be headed to Madison for a college basketball game, but she might have gotten lost along the way! Please help us find this mother of two. They miss her terribly!

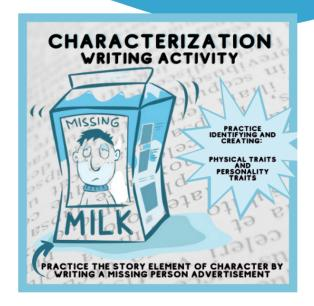


Missing Person Rubric

Student Name:

	1	2	3
Task/Points	Attempted, but did not	Somewhat Completed	Successfully Completed
3 Physical Traits			
Included			
3 Personality Traits			
Included			
3 Character preferences/habits/location details included			
Writing sample uses			
correct capitalization and punctuation			
	name are included: 0 1 2		
	uded and done with care/q	•	
Planning Worksheet is co	ompleted and turn in with	final product: 0 1 2	
Final Score:/18			
Teacher Comments:			

THANK YOU FOR DOWNLOADING!



A FEW MORE THINGS...

Please leave a review and any feedback! By doing this you help future teachers decide if this item is worth their \$\$ and a good fit for their students. You also earn credits to use towards FREE product!

Check out other products in my store! I have PowerPoints for Story Elements, Poetry Formats and the Newbery Award, as well as tons of writing resources and several full novel units (A Wrinkle in Time, Rules, The Invention of Hugo Cabret, A Long Walk to Water and Claudette Colvin: Twice Towards Justice.)



CONNECT WITH ME!

- ☐ Facebook: <u>Amanda Zieba Author</u>
- ☐ Facebook Group <u>Learning with the Word Nerd</u>
- ☐ Instagram: <u>wordnerd_amandazieba</u>
- ☐ Grab your free classroom poster set by subscribing to my educator

email list. (<u>www.amandazieba.com/teachsignup</u>)