

STEP ONE

# CHOOSE YOUR VIBE

Decide first on what you want your day to feel like.

Then think about how you want to be able to move through each element.

These core decisions will serve as an anchor to your vision.



#### **PRO TIP:**

Don't feel like your elopement day has to look like anyone else's! This is about curating a day that is meaningful to the two of YOU!

Q: Is your day slow and relaxed?

Q: Is it jam-packed with activities?


Q: Is it spent just the two of you?

Q: Are you celebrating with others?

Q: Are there any aspects from traditional weddings that you'd like to include in your elopement day?

STEP TWO


## CHOOSE YOUR VIEWS



Deciding on where you want to elope is one of the biggest decisions in the planning process. But we're stacked with tons of experience to help you find the perfect spot.

Q:What of scenery
excites you the most?
Is there a landscape
that you feel
particularly drawn to?

Q: If you close your eyes and imagine exchanging wows with your partner, what are you surrounded by?



STEP THREE

## CHOOSE YOUR DATE



Knowing when you want to elope, can have an impact on:

The accessibility of some locations or how they appear.

For example, many mountains have less snow on them during the summers.

Q: Is there a season or Q: Hoping for privacy in type of weather you're public spaces? Consider most drawn to or hoping eloping on a weekday! for?

#### PRO TIP:

If you have guests joining you, dedicate day 1 to your ceremony.

Make day 2 all about you and your partner!

Get started

CONTACT US

#### STEP FOUR

# CHOOSE YOUR ADVENTURE

Adventure can be base jumping off a desert cliffside or soaking in a hot spring. Here are a few ideas:

- Snuggling up by the fire while you star-gaze
- Having a catered picnic on the beach
- Taking a Jeep tour to an alpine lake
- Backpacking through the mountains
- Skiing or taking a scenic gondola ride



#### PRO TIP:

Plan an adrenaline pumping activity for one day of your celebration, then focus on chill adventures the following day.

Get started

CONTACT US

STEP FIVE

## CHOOSE YOUR FLOW

## Getting

#### Ready

Q: Will you get ready together, or separately?

Q: Will you get ready at your lodging or an outdoor location?

### Ceremony

Q: Are there any traditions or spiritual beliefs that you'd like to incorporate into your ceremony?

#### Adventures

Q: What activities do you want to include on your elopement day?




## PRO TIP:

Plan your elopement like you're planning the most epic vacation and fill it with all the things that get you stoked.

#### STEP SIX

## LEAVE NO TRACE



We want you to be able to keep coming back to these beautiful places forever, and to do that we need to be good stewards of our public lands.


#### PRO TIP:

Visit the LNT website for more information

- 1. Plan ahead and Prepare
- 2. Travel and Camp on durable surfaces
- 3. Dispose of waste properly
- 4. Leave what you find
- 5. Minimize campfire impacts
- 6. Respect wildlife
- 7. Be considerate of other visitors

#### STEP SEVEN

# CHOOSE YOUR TEAM



We're here to be your elopement day BFFs.

Always supporting you and empowering you through the planning process.

You're never doing this alone when you have us in your corner

#### **COUNT ON US TO:**

- Suggest locations that are based on the type of day you want
- Craft a timeline that allows your day to unfold just the way you want.
- Connecting you with incredible vendors that see your vision and

- Provide mega-valuable resources and that will help you plan the perfect day.
- 2 photographers on your elopement day
- Assistance navigating the permit process

Let's Run Wild

CONTACT US